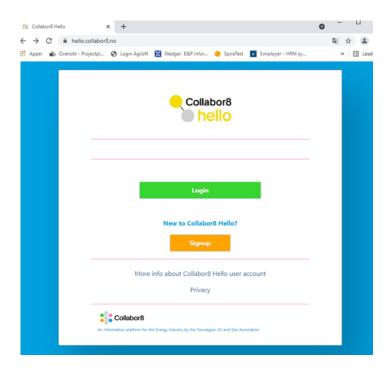
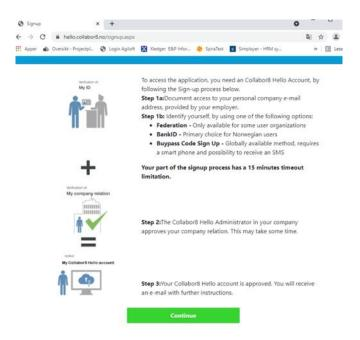


## **HOW TO SIGN -UP WITH FEDERATION**

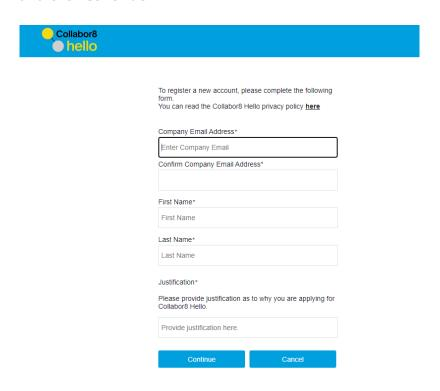
Step 1: Go to your Application providers URL or <a href="https://hello.collabor8.no/">https://hello.collabor8.no/</a> and click on Sign-up



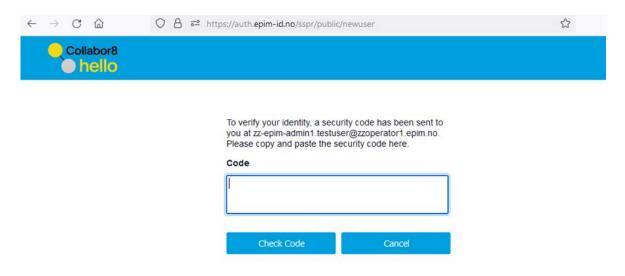
Step 2: Click continue from the sign-up information window



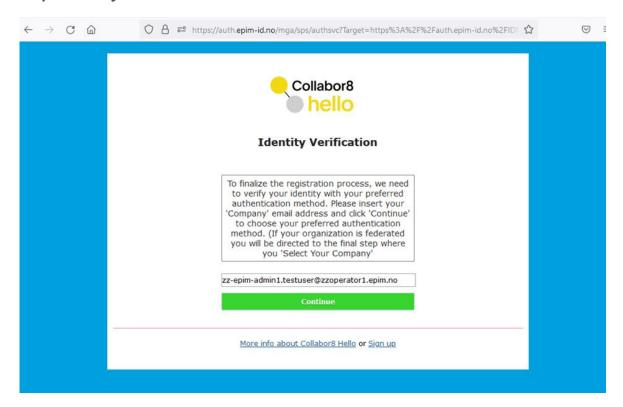
Step 3: Enter Your Personal Company e-mail address, First name, Last name and Justification and click Continue



Step 4: You will now receive an OTP (One Time Password) to the e-mail account used in this sign-up process. Enter OTP code and click Check Code



Step 5: Enter your e-mail and click Continue



Step 6: Select Your Company from the drop-down menu and close browser to finish your registration



## Step 7 Approval from your company's Collabor8 Hello Administrator (You will receive an email from <a href="mailto:verification.hello@collabor8.no">verification.hello@collabor8.no</a> when your request has been approved.

 $\textbf{Fra:} \underline{verification.hello@collabor8.no} < \underline{verification.hello@collabor8.no} > \underline$ 

Sendt: torsdag 19. august 2021 08:18 Til: Roar Vika <<u>RV@norog.no</u>> Emne: Hello Account approved

\*\*\* MERK! Denne meldingen er sendt fra en avsender utenfor din egen organisasjon \*\*\*

Thank you for registering a Hello account.

Your Hello account is now approved by your company's Hello Administrator.

## Please proceed by:

- Accessing the desired web application, using the application's URL.
- Login using the registered e-mail account and the identification method used during registration.
- Follow directions presented by the application.

You can administrate your Hello Account using the Self-service interface available on https://hello.collabor8.no.

## Kind Regards

The Collabor8 Hello team

An Information platform for the Energy industry by the Norwegian Oil and Gas Association